COVID-19 AND SOCIAL INEQUALITIES IN NEW YORK CITY

Assistant Professor of Sociology

Jinwon Kin

New York City College of Technology CUNY

OVERVIEW

- Brief overview: COVID-19 in the United States
- State/city level research
 - New York State and New York City
 - Intersectionality: race and class in Queens, New York City
- Racism and Asian America
- Unemployment and Rent Strike 2020
- What's next?
 - Race matters
 - Farm workers and undocumented immigrants



COVID-19 IN THE UNITED STATES



- Johns Hopkins University
 - https://coronavirus.jhu.edu/map.html



been confirmed by state and territorial health departments. CDC will update weekend numbers the following Monday to reflect health department updates.***

New Data Available: CDC publishes COVIDView: a weekly surveillance summary of U.S. COVID-19 activity.

Case

Cum

Repo

Epi (

CDC is responding to an outbreak of respiratory illness caused by a novel (new) coronavirum Wuhan, China, but cases have been identified in a growing number of other <u>locations intersections</u>. In addition to CDC, <u>many public health laboratories are now testing for the virus the</u>

COVID-19: U.S. at a Glance*+

• Total cases: 395,011

Total deaths: 12,754

 Jurisdictions reporting cases: 55 (50 states, District of Columbia, Guam, Puerto Rico, t and the U.S. Virgin Islands)

* Data include both confirmed and presumptive positive cases of COVID-19 reported to CDC or tested at CDC sexception of testing results for persons repatriated to the United States from Wuhan, China and Japan. State a now testing and publicly reporting their cases. In the event of a discrepancy between CDC cases and cases reporticials, data reported by states should be considered the most up to date.

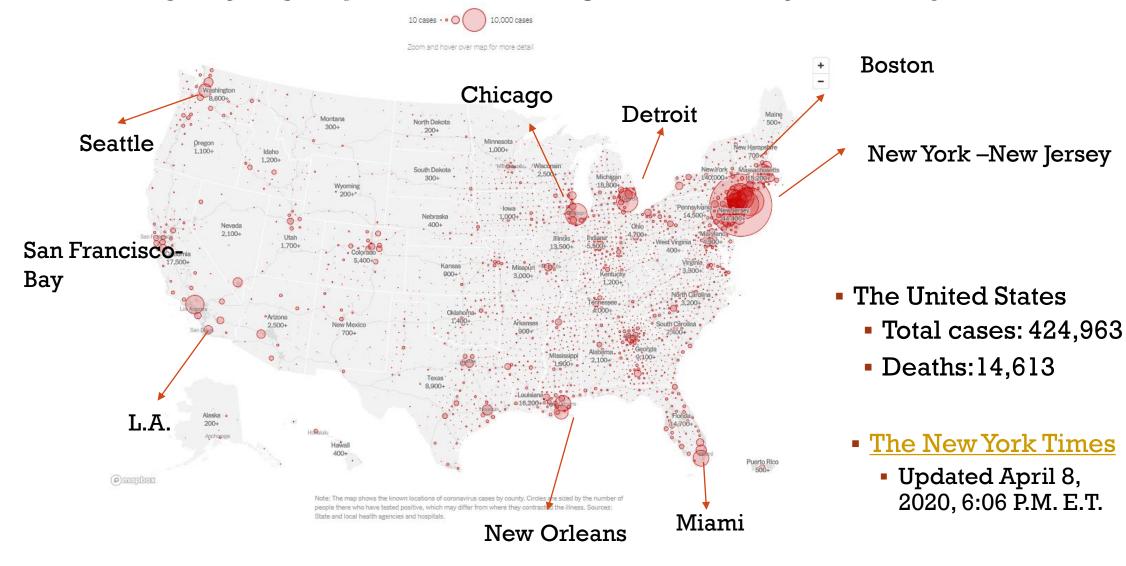
+ Numbers updated Saturday and Sunday are not confirmed by state and territorial health departments. Thes numbers are updated on Monday.

CDC

https://www.cdc.gov/coronavirus/201
 9-ncov/cases-updates/cases-in-us.html

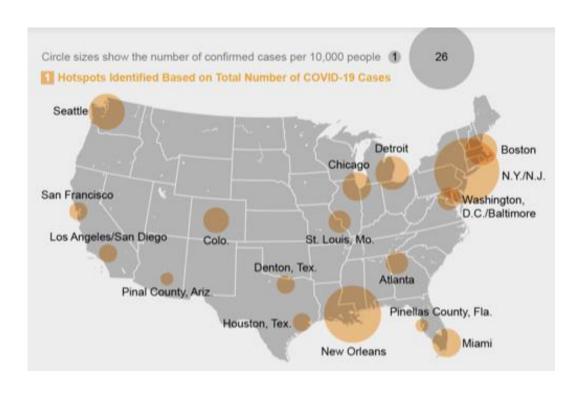


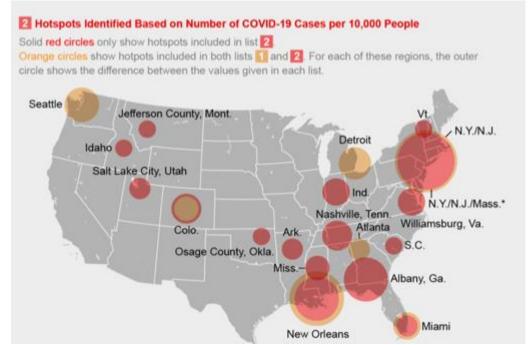
HOTSPOTS IN THE UNITED STATES





HOTSPOTS IN THE UNITED STATES





Based on total number of cases

 Based on number of cases per 10,000 people

Credit: Amanda Montañez; Source: Marynia Kolak, Xun Li and Qinyun Lin Center for Spatial Data Science, University of Chicago, Scientific American,



NEW YORK STATE AND CITY

- Why city and state level research? Why New York?
 - Ununiformed executive order and policies by state.
 - No national lockdown
 - Different demographic characteristics.
 - New York
 - Epicenter in North America
 - New York State as of April 8, 2020, 6:06 P.M. E.T.
 - Total cases: 149,401
 - Deaths: 6,268

Cases and deaths by state and county

PER 100,000 PEOPLE 762	DEATHS	PER 100,000 PEOPLE	SLOWER FASTE CASE GROWTH RATE
762	6.268		
	6,268	32	Feb. 26 Ap
534	1,504	17	
203	958	10	
47	479	1	
365	652	14	
246	433	6	
127	310	2	
75	308	1	
118	464	4	-
96	362	4	
	47 365 246 127 75 118 96	47 479 365 652 246 433 127 310 75 308 118 464	47 479 1 365 652 14 246 433 6 127 310 2 75 308 1 118 464 4 96 362 4

Source: The New York Times

Updated April 8, 2020, 6:06 P.M. E.T.

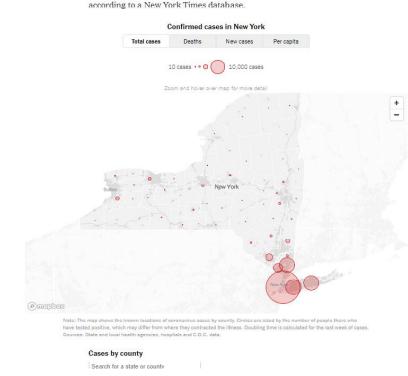


- Why New York City?
 - Epicenter of COVID-19 in United States
 - New York Metropolitan area
 - The largest city in the United States with high density.
- Statistical data

Cases: 80,204

Deaths: 4,260

Source: NYC Health, Coronavirus Disease 2019 (COVID-19) as of April 8, 2020 at 5:00 PM.



Source: The New York Times

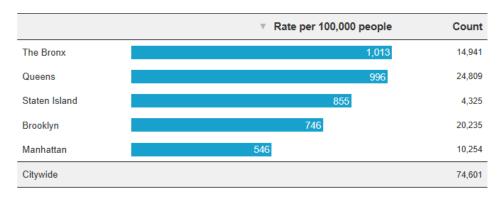
Updated April 8, 2020, 6:06 P.M. E.T.



OHMIOWH	000
Borough	
- Bronx	15803 (20%)
- Brooklyn	21109 (27%)
- Manhattan	10642 (14%)
- Queens	25715 (33%)
- Staten Island	4661 (6%)
- Unknown	37

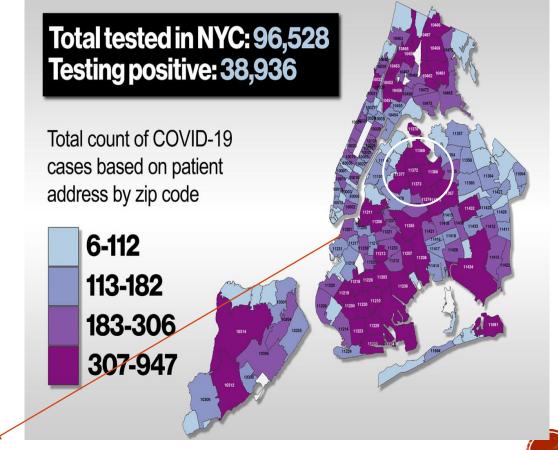
Rates by Borough

This chart shows the number of positive cases per 100,000 people in each borough. It indicates the spread of COVID-19 relative to each borough's population.



Created with Datawrapper

Source: City of New York, April 8, 2020



Corona, Elmhurst and Jackson Heights, Queens

Coronavirus Cases by ZIP code

Borough

ZIP code

11370

Queens

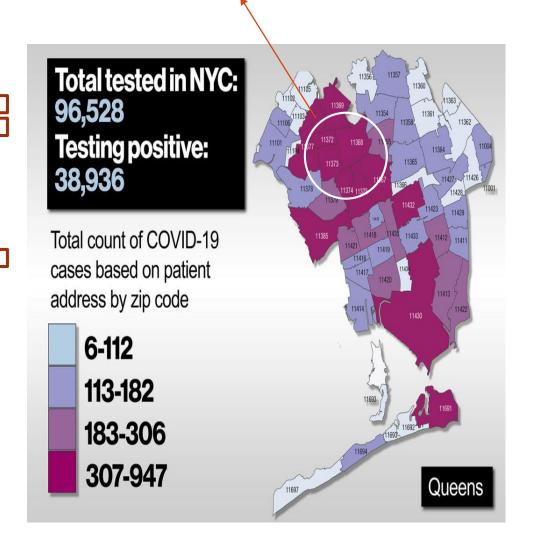
C	ZII COUC	Dorougii	Total cases	ouses per 1,000 people	
Corona	11368	Queens	947	9	
Elmhurst	11373	Queens	831	9	
	11219	Brooklyn	771	9	
	10467	Bronx	638	7	
	11230	Brooklyn	631	8	
	11211	Brooklyn	601	6	
Jackson Heig	hts 11204	Brooklyn	534	7	
	11372	Queens	492	8	
	10469	Bronx	470	7	
	10314	Staten Island	452	5	
	11691	Queens	436	7	
	11385	Queens	425	4	
	11375	Queens	418	6	
	11236	Brooklyn	416	5	
	11432	Queens	405	7	
	10468	Bronx	397	6	
	11213	Brooklyn	394	6	
	10453	Bronx	386	5	
	11210	Brooklyn	386	6	
i					

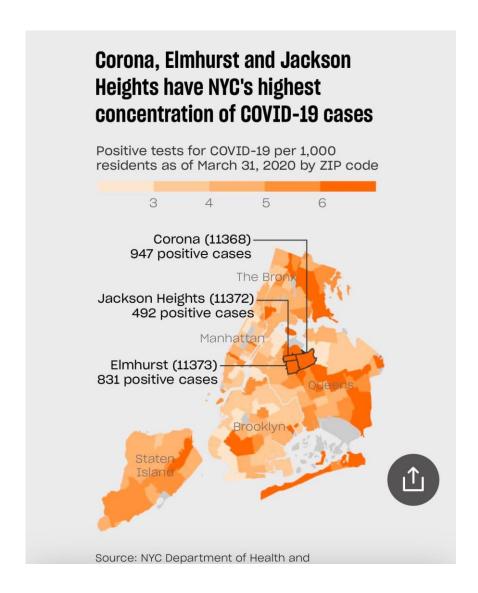
378

Total cases

Cases per 1,000 people

12





• Why Corona, Elmhurst and Jackson Heights in Queens?

Lack of hospitals and hospital beds

Low-income families and immigrants

Frontline workers



LACK OF MEDICAL FACILITIES

Elmhurst Hospital Center



- "'People Are Dying': 72 Hours Inside a NYC Hospital Battling Coronavirus."
 - The New York Times, March 25, 2020



A doctor at Elmhurst Hospital Center in Queens said it had faced "the first wave of this tsunamit Dave Sanders for The New York Times"





NEIGHBORHOODS / REAL ESTATE / SERVICES / JOBS / ADVERTISE

Demise of three Queens
hospitals 11 years ago adds to
pain of borough's coronavirus
tragedies

- Lack of hospitals
 - Queens 9 hospitals
 - Brooklyn 15 hospitals /Manhattan 20 hospitals
- Lack of hospital beds
 - 1.66 beds per 1,000 residents in Queens
 - 2.18 in Brooklyn /5.67 in Manhattan

Source: State Department of Health, reported by Patch.com



CLASS & RACE MATTER

- Corona, Elmhurst and Jackson Heights
 - Queens VS. gentrified Brooklyn:
 - 4 times higher in Queens
 - Immigrant and working-class and low-income families.
 - Large (sometimes multiple) families in a small apartment
 - Harder to be quarantined



	Corona (11368)	Elmhurst (11373)	Jackson Heights (11372)	Manhattan	New York City
Hispanic or Latino (of any race)	75.5%	41.4%	57.2%	25.9%	29.2%
Race (one race) White Black Asian	37.7% 10.5% 12.0%	21.7% 2.1% 48.6%	57.3% 3.2% 20.5%	55.5% 4.5% 12.3%	42.2% 24.3% 14.2%
Foreign-born	60.1%	67.0%	58.4%	29.2%	36.8%

Source: ACS Profile Report: 2014-2018 (5-year estimates)



	Corona (11368)	Elmhurst (11373)	Jackson Heights (11372)	Manhattan	New York City
Median household income	\$50,797	\$51,183	\$56,383	\$85,066	\$63,799
Persons below poverty	20.2%	15.6%	12.1%	15.5%	17.3 %
No insurance coverage (under 65)	25.8%	19%	15.2%	6.0%	8.2 %
Bachelor degree or higher	12.4%	26.4%	29.5%	61.4%	39 %

Source: ACS Profile Report: 2014-2018 (5-year estimates)



	Corona (11368)	Elmhurst (11373)	Jackson Heights (11372)	Manhattan	New York City
% of People living in rental homes	79.3%	69.4%	71.7%	73.7%	62.7 %
Average gross rent	\$1,534	\$1,518	\$1,482	\$1,866	\$1,549
Occupants per room 1.00 or less 1.01-1.50 1.51 or more	70.3% 15.9% 13.7%	79.8% 11.4% 8.8%	87.3% 7.2% 5.5%	93.9% 3.0% 3.1%	90.9% 5.4% 3.6%
Commute to work (public transportation)	65.5%	70.4%	65.2%	59.9%	55.9 %

Source: ACS Profile Report: 2014-2018 (5-year estimates)



- Frontline workers in Corona,
 Elmhurst, and Jackson Heights
 - Higher percentage of people in
 - Food preparation and serving
 - Personal care and service (child care workers and aides to the elderly)





RACISM AND ASIAN AMERICA



- MSNBC interview with Rep. Judy Chu (D-Calif.), March 31, 2020.
 - 1,000 cases reported in the past five weeks and averaging approximately 100 per day



Texas

- Midland
 - Stabbing three people including a 2-year-old and a 6year-old child inside a Sam's Club in Midland on March 14.







Angelo State University, March 27

Source: San Angelo Live, April 3



Hate crime in New York City

NYPD Investigating Hate Crime After Asian Woman Allegedly Punched For Not Wearing Face Mask

BY SOPHIA CHANG

MARCH 11, 2020 12:56 P.M. • 60 COMMENTS



Spraying Febreeze air freshener at an Asian man





Police in New York released video of an apparent acid attack in Brooklyn

- Acid attack in Brooklyn, April 5
 - Source: <u>amNY</u>, April 7



—— The unidentified female was in the company of three other females when they approached a 51-year-old female while on board an MTA bus. NYPD

• Three teenage girls and one woman made anti-Asian comments and hit an Asian woman on the head with an umbrella.

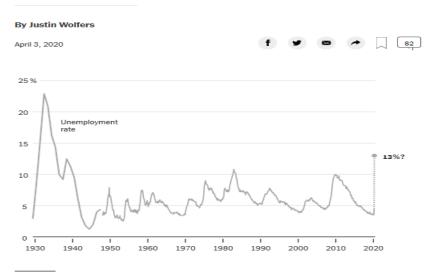


UNEMPLOYMENT AND RENT STRIKE 2020

TheUpshot

The Unemployment Rate Is Probably Around 13 Percent

It's almost certainly at its highest level since the Great Depression. Here's how we estimated it.



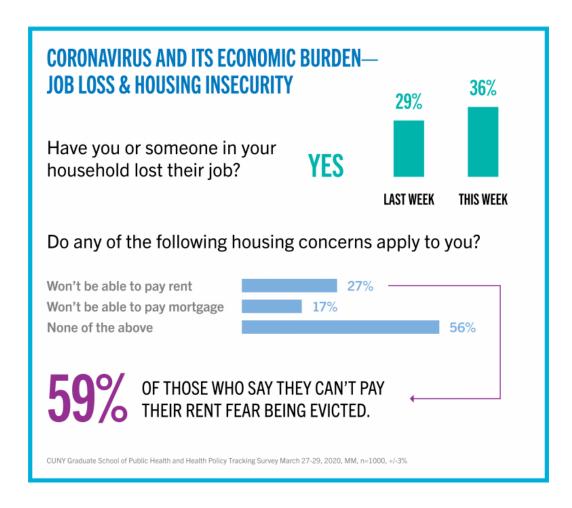
By The New York Times | Sources: Bureau of Labor Statistics; Historical Statistics of the United States (annual estimates before 1948)

U.S Weekly initial jobless claims



- More than 366,000 people filed for unemployment in the week of March 22
 - About 15,800 at the same time in 2019
 Data: New York's Department of Labor.





A survey from March 20 to 22 by the <u>CUNY</u>
<u>Graduate School of Public Health and Health</u>
<u>Policy</u>



40% of N.Y. Tenants May Not Pay Rent This Month. What Happens Then?

Many unemployed tenants won't be able to pay April rent. There will be a domino effect on landlords, real estate industry officials said.



Henry True said he had lost all of his freelance jobs and could not pay his \$600 rent for a shared Brooklyn apartment. Sarah Biesener for The New York Times

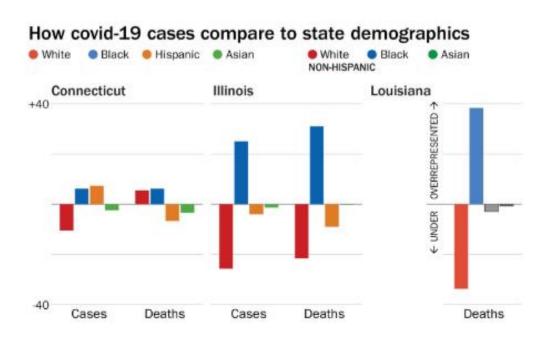
The New York Times, March 31

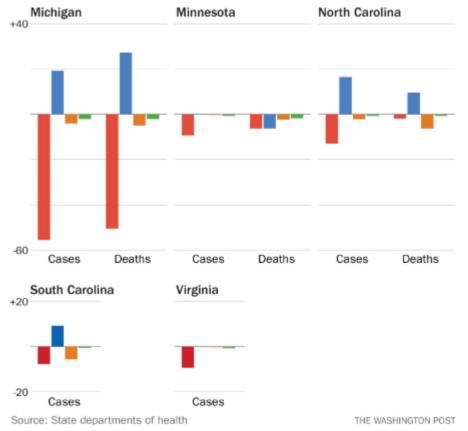
- 2/3 of New York City population- renters
 - Domino effect
 - Some landlords: water and sewer bills for their properties
 - Property taxes (due by July 1)
 - 30% of the city's revenue
 - A 90-day <u>moratorium</u> on evictions by Gov. Andrew M. Cuomo of New York
 - Rent strike?



WHAT'S NEXT?

Race matters







Preliminary data by New York City

	COVID-19 Deaths	Racial makeup in NYC
Hispanic	34%	29%
Black	28%	22%
White	27%	32%
Asian	7%	14%

 Hispanics: 22 deaths per 100,000 people.

• Blacks: 20 deaths per 100,000.

• Whites: 10 deaths per 100,000.

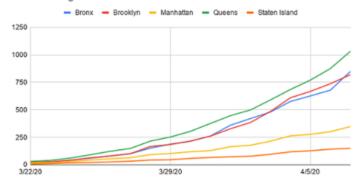
Asians: 8 deaths per 100,000.

- City of New York
 - Released in April, 8, 2020



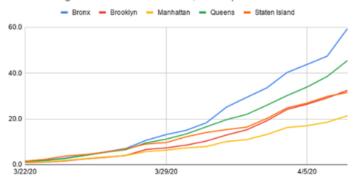
The Bronx

NYC Boroughs Total Deaths



When viewed by borough, Queens has the most deaths because it has the most population and the highest number of cases.

NYC Boroughs Total Deaths Per 100,000 Population



- Pre-existing Conditions: diabetes, asthma and hypertension.
- Less testing availability
- NYCHA development

Source: The City, April 3, 2020/Graphs: Gothamist, April 7



- Chicago
 - Black: 70% of Chicago's death from COVID-19
 - (29% of Chicago's population)
 - Source: The Guardian, April 8, 2020

- New Orleans
 - Death rate in New Orleans
 - 37.93 per 100,000 people as of April 3
 - 18.86 per 100,000 people in New York City
 - 70% of deaths in Louisiana Black
 - (32% of the population in the state)
 - Health conditions among residents
 - High rates of obesity, diabetes, hypertension, heart disease and kidney disease.





- Michigan
 - Particularly Detroit
 - 77% of the city population black
 - The black population in Michigan: 13%
 - 1/3 of the infections
 - 40% of the deaths
 (Detroit Metro Times, April 5, 2020)

Michigan Data

Cases by Race

Race	Percentage of Overall Cases by Race	Percentage of Deceased Cases by Race				
American Indian or Alaska Native	<1%	<1%				
Asian/Pacific Islander	1%	1%				
Black or African American	33%	40%				
Caucasian	23%	29%				
Multiple Races	2%	1%				
Other	3%	3%				
Unknown	37%	25%				

^{**}Totals may not add to 100% due to rounding**

Cases by Ethnicity

cuses by Ethinicity						
Ethnicity	Percentage of Overall Cases by Ethnicity	Percentage of Deceased Cases by Ethnicity				
Hispanic/Latino	1%	<1%				
Non-Hispanic Latino	46%	59%				
Unknown	53%	40%				

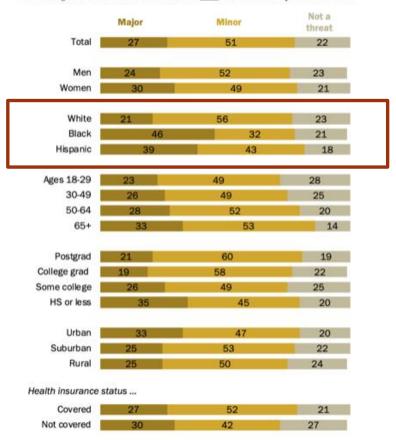
^{**}Totals may not add to 100% due to rounding**





Personal health concerns over the coronavirus higher among black and Hispanic people than white people

% who say the coronavirus outbreak is a ____ threat to their personal health



Note: No answer responses not shown.

Source: Survey of U.S. adults conducted March 10-16, 2020.

PEW RESEARCH CENTER

- The coronavirus as a threat to their health
 - 46% of black people
 - 21% of white people
 - 39% of Hispanic people
 - Source: <u>Pew Research Center</u>, March 18, 2020



Farm workers



Migrant or seasonal farm workers make up 254,000 of California's agricultural workforce. They are also reporting a lack of personal protections and sick days.

<u>Photo Credit</u>: Courtesy of United Farm Workers, via Twitter (@UFWupdates)

- Undocumented immigrants
 - Over 4 percent of the country's labor force (7 million)
 - Little job security
 - Lost jobs in construction, restaurants and other service sectors
 - No paid sick leave
 - Not able to have the federal relief fund
 - Many of them pay taxes by using Individual Tax Identification Number(ITIN)
 - Source: Washington Post, April 5

